



Founder & Director, Institute for Excellence in Writing





Welcome!

A few instructions for those new to an IEW webinar

- Q&A box:
 - Only I and a few staff members will see what you type.
 - I'll answer as I'm able.
- Chat box:
 - All participants can see your comments.
 - Use this area to "pass notes in class."
 - I'll pretty much ignore this area, but our staff will monitor and repost to me as necessary.
- Links on the slides and in the chatbox are "live."
- If you can't hear, try exiting and returning.
- Don't worry, we can't hear or see you.
- Yes, this webinar will be recorded, and you will receive an email with information in how to access this recording.

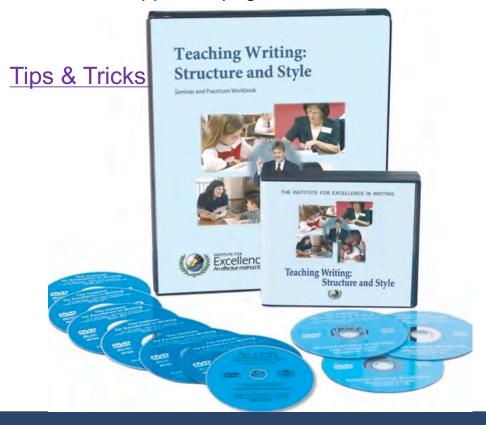




Have handy your Teaching Writing: Structure and Style Seminar Workbook.

First Edition: pages 15–23, page 22 in TIPS, Appendix pages 4–5, and 38.

Second Edition: Pages 169–188







How to Teach with Structure & Style™

Structural Models: Cyclical

Material is covered more than once, enabling it to be treated at different levels of complexity.

Basics may be introduced on the first cycle, with later cycles providing revision and coverage of more difficult points.

- Teach every unit every year following a one-a-month schedule.
- Go slower for level A, faster for level C.

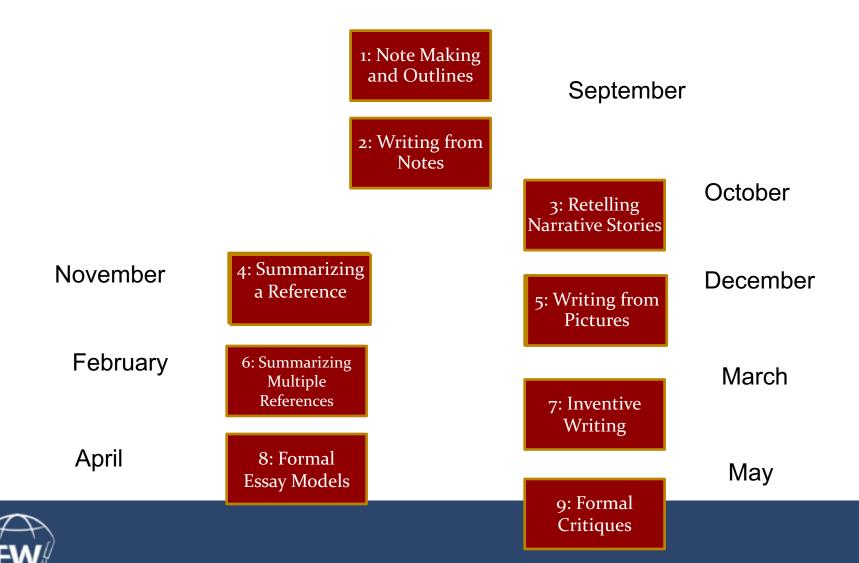
Stylistic Techniques: Linear

Linear or mastery-learning approach is organized into ordered steps. In order to move to the next step, students have to master the prerequisite step.

- Techniques should be "dripped" in as they become easy.
- Require every technique learned in every paragraph, following the minimum rules.



Teaching Writing: Structure and Style An Overview of IEW's Nine Structural Models



Teaching Writing: Structure and Style Stylistic Techniques Pacing

 Techniques should be "dripped" in as they become EASY

EZ+1

• Example:

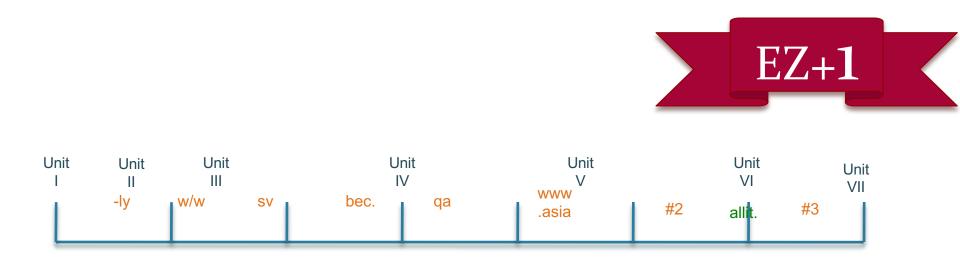




- without much help and
- it doesn't sound too goofy most of the time.

Stylistic Techniques Pacing, cont.

 An example of pacing for slower, younger, or less experienced students:





- without much help and
- it doesn't sound too goofy most of the time.

Stylistic Techniques Pacing

 An example of pacing for faster, older, more experienced students:







- without much help and
- it doesn't sound too goofy most of the time.


IEW Checklist Generator™

- Available only to IEW Premium Subscribers
- Become a Premium Subscriber one of three ways:
 - Buy the IEW.com/TWSS2-D or (TWSS Seminar with DVDs)
 - Buy the IEW.com/TWSS2-PREM or (TWSS Seminar)
 - Buy the IEW.com/TWSS2-PREM-GO (just the Premium Subscription)
- Premium Subscription Annual renewal fee is \$29

This I Committee Charles	
Unit 4 Composition Checklist	
Unit 4 Lesson 9 Colonial Life Church	
N=	-
Source Text:	_
STRUCTURE	
Name and date in upper left-hand corner	_
Composition double-spaced	_
☐ Talle is centreed and repeats 1–3 key words from Shall seatmace.	
Topic-clincher repress or reflects 2-3 key worth Oxyshighted or bodds	_
Christian on top, final dreft, rough draft, KWO	_
STYLE Each paragraph must contain at least one of each element of tiple	
CHECK FOR BANNED WORDS	
51 Diver-Ups (underline one of each)	
[] dyadreth	_
who-which classe	_
□ mmi aup	_
☐ because clause	_
MECHANICS	
Capitalization	_
end mates and procteution	
spelling and stage	_
onegine sentences	_
O busines for Starellesser in Writing	



A reminder before we go any further: Use your walls!





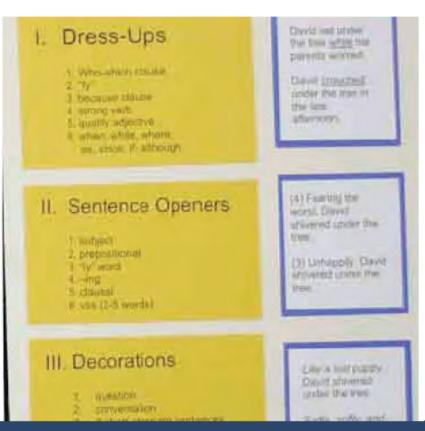
Mrs. Ingham said..





Use your walls!

Make your own:



Let us make them for you:







Portable Walls

Let us make them for you

Make your own:



IEW.com/PW





Portable Walls for the Essayist



Portable Walls for the Essayist

Focusing attention on Unit 8: Formal Essay Models

- models and tips for writing many types of essays
- word lists & style techniques,
- introductory and concluding paragraph pointers.
- And more!



IEW Writing Tools App

Our <u>smartphone apps</u>* are ready for our iPhone, Android, and Kindle Fire users to download and enjoy!

*Free and Expanded versions available

IEW.com/mobile-app





Dress-Ups

- 1. -ly adverb
- 2. who-which clause
- 3. strong verb
- 4. because clause*
- 5. quality adjectives
- 6. clausal: when, while, where, as, since, if, although www.asia

^{*} This is eventually dropped.





Dress-Up Review

For best results

Introduce them in this order:

- 1. -ly adverb
- 2. who-which clause
- 3. strong verb
- 4. because clause*
- 5. quality adjective
- 6. clausal: when, while, where, as, since, if, although www.asia

Minimum Rule

Each one in every paragraph

Indicator

Underline one of each in every paragraph





Another Reminder: If you teach it, require it.

If your students are complaining, you are likely introducing the dress-ups too fast.






- without much help and
- it doesn't sound too goofy most of the time.



Parts of Speech Test

- We have a "non-inflected" language
- Verb Test:
 - Yesterday he _____.
 - Today he _____ .
 - Tomorrow he will ______
- Adjective Test:
 - The _____ pen
 - If the word fits, you have an adjective.
- If they don't fit in either place, you likely have a noun.
- A note about a verbals:
 - Playing, running, not verbs.





Sentence Opener Review

- 1 subject
- 2 prepositional
- 3 -ly adverb
- 4 -ing, (-ed)
- 5 clausal, (www.asia.b)
- 6 vss (2–5 words)

Advanced:

Q Question

T Transition

F Fragment





Sentence Opener Review

Minimum Rule

- Each one in every paragraph as possible
- No more than two of the same in a row

Indicator

- Number in brackets before the sentence or in margin.
- When all are introduced, mark *every* sentence opener.

Introduce after Dress-Ups Possible Order:

#2, 3, 5, 6, 4, 1





Decorations Review

- alliteration
- question
- conversation
- quotation
- 3sss
- simile or metaphor
- dramatic opening-closing

Question:

What is the difference between a simile and a metaphor?





Decorations Review

Minimum Rule

One different decoration per paragraph, using every decoration learned (as possible).

Indicator

Italics or "dec" in margin (SW2*)

<u>Dotted underline</u> (SW)

*Seminar Workbook, Second Edition





Triples Review

- repeating words (same word)
- repeating clausals or prepositions
- repeating -ings words, consecutive or spaced
- repeating -ly adverbs, consecutive or spaced
- repeating adjectives or nouns
- repeating verbs, consecutive or spaced

Grammar Question: What is the difference between a phrase and a clause?





Triples Review

Minimum Rule

One different style per paragraph

Indicator

Italics or "trip" in margin





ADVANCED DRESS-UPS

- dual adverbs, verbs, and adjectives
- invisible who-which
- adverb or adjective teeter-totters
- noun clause

Note: replaces corresponding dress-up





ADVANCED DRESS-UPS

Minimum Rule

Each one in every paragraph

Note: Replaces "normal dress-up"

Indicators

underline the pair in duals underline words around invisible w-vitalicize teeter-totters underline that in noun clauses





Grammar Lessons in Style

If you need a grammar resource, this is what we recommend: Fix It! Grammar

See <u>IEW.com/FIX</u> to

- Download the placement test
- Watch the Fix It! Grammar webinar
- View Andrew's video introduction to Fix-It! Grammar
- And more





When to Graduate from the Checklist?

EZ+1

When the student becomes so skilled at doing everything on the check list and it's pretty <u>easy</u>, they've accomplished the goal. They can graduate from the check list.

"Now go and use or not use appropriately all of these techniques you've learned."





- without much help and
- it doesn't sound too goofy most of the time.

Any questions?





Are you signed up to get our new

Magalog?

- Articles
- Free downloads
- New products!
- http://IEW.com/maga log







Here are some other ways IEW can help you:

- 1. Podcast
 - IEW.com/podcast
- 2. Webinars
 - IEW.com/webinar
 - Our next training webinar is <u>Jan.</u> 29. (Unit 6!)
- 3. Blogs
 - IEW.com/blogs
- 4. Forum
 - IEW.com/forum
- 5. e-Newsletter
 - IEW.com/e-newsletter
- 6. Magnum Opus Magazine
 - MagnumOpusMagazine.com













