

Structure and Style®

FOR STUDENTS

YEAR 1 LEVEL B

Andrew Pudewa

Also by Andrew Pudewa

Advanced Spelling & Vocabulary Bible-Based Writing Lessons Freedomship and Entrepreneurial Education However Imperfectly Linguistic Development through Poetry Memorization On Listening, Speaking, Reading, and Writing Phonetic Zoo Spelling, Levels A, B, C
Teaching Writing: Structure and Style
The Profound Effects of Music on Life
Structure and Style Overview
Teaching Boys and Other Children Who Would Rather
Make Forts All Day

Copyright Policy

Structure and Style for Students: Year 1 Level B Student Book First Edition version 6, November 2019 Copyright © 2019 Institute for Excellence in Writing

ISBN 978-1-62341-510-5

Our duplicating/copying policy for Structure and Style for Students: Year 1 Level B Student Book:

All rights reserved.

No part of this book may be reproduced, stored in a retrieval system, or transmitted in any form or by any means, electronic, mechanical, photocopying, recording, or otherwise, without the prior written permission of the publisher, except as provided by U.S.A. copyright law and the specific policy below:

Home use: The purchaser may copy this Student Book for use by multiple children within his or her immediate family. Each family must purchase its own Student Book.

Small group or co-op classes: Each participating student or family is required to purchase a Student Book. A teacher may not copy from this Student Book.

Classroom teachers: A Student Book must be purchased for each participating student. A teacher may not copy from this Student Book.

Library use: This Student Book may be checked out of a lending library provided patrons agree not to make copies.

Additional copies of this Student Book may be purchased from IEW.com/SSS-1B-S

Institute for Excellence in Writing (IEW®) 8799 N. 387 Road Locust Grove, OK 74352 800.856.5815 info@IEW.com IEW.com

Printed in the United States of America

IEW® and Structure and Style® are registered trademarks of the Institute for Excellence in Writing, L.L.C.

Contents

Scope and Sequence	
UNIT 1: NOTE MAKING AND OUTLINES	UNIT 4: SUMMARIZING A REFERENCE
Week 1 Weekly Overview9	Week 7 Weekly Overview
"The Blue-Ringed Octopus" 11	Unit 4 Model Chart63
"Carnivorous Plants"13	"Hooded Pitohui"65
Unit 1 Model Chart15	"African Ostrich"67
	"Southern Cassowary"69
UNIT 2: WRITING FROM NOTES	-ly Adverb Word List71
Week 2 Weekly Overview17	Unit 4 Composition Checklist73
"Disgusting or a Delicacy?"19	Week 8 Weekly Overview75
Stylistic Techniques 21	"Mike the Headless Chicken"
Units 1 and 2 Model Chart23	Unit 4 Composition Checklist 79
Unit 2 Composition Checklist 25	Week 9 Weekly Overview81
Week 3 Weekly Overview27	"Captain Cook"83
Letter to the Editor	Unit 4 Composition Checklist 87
"The Eagle and the Jackdaw"31	
2	
"Komodo Dragon"	UNIT 5: WRITING FROM PICTURES
"Komodo Dragon"	Week 10 Weekly Overview89
<u>e</u>	
<u>e</u>	Week 10 Weekly Overview89
Unit 2 Composition Checklist 35 UNIT 3: RETELLING NARRATIVE STORIES	Week 10 Weekly Overview
Unit 2 Composition Checklist 35	Week 10 Weekly Overview
Unit 2 Composition Checklist 35 UNIT 3: RETELLING NARRATIVE STORIES Week 4 Weekly Overview	Week 10 Weekly Overview. 89 Unit 5 Model Chart 91 Drone pictures. 93 Banned Words List – Adjectives 95
Unit 2 Composition Checklist	Week 10 Weekly Overview
Unit 2 Composition Checklist 35 UNIT 3: RETELLING NARRATIVE STORIES Week 4 Weekly Overview	Week 10Weekly Overview.89Unit 5 Model Chart91Drone pictures.93Banned Words List – Adjectives95Unit 5 Composition Checklist97Week 11Weekly Overview.99
Unit 2 Composition Checklist 35 UNIT 3: RETELLING NARRATIVE STORIES Week 4 Weekly Overview 37 Unit 3 Model Chart	Week 10Weekly Overview.89Unit 5 Model Chart91Drone pictures.93Banned Words List – Adjectives95Unit 5 Composition Checklist97Week 11Weekly Overview.99Bora Bora pictures.101
Unit 2 Composition Checklist 35 UNIT 3: RETELLING NARRATIVE STORIES Week 4 Weekly Overview	Week 10Weekly Overview.89Unit 5 Model Chart91Drone pictures.93Banned Words List – Adjectives95Unit 5 Composition Checklist97Week 11Weekly Overview.99Bora Bora pictures101Dog and Table pictures103
Unit 2 Composition Checklist 35 UNIT 3: RETELLING NARRATIVE STORIES Week 4 Weekly Overview 37 Unit 3 Model Chart	Week 10 Weekly Overview. 89 Unit 5 Model Chart 91 Drone pictures. 93 Banned Words List – Adjectives 95 Unit 5 Composition Checklist 97 Week 11 Weekly Overview. 99 Bora Bora pictures 101 Dog and Table pictures 103 Unit 5 Composition Checklist 105
Unit 2 Composition Checklist	Week 10Weekly Overview.89Unit 5 Model Chart91Drone pictures.93Banned Words List – Adjectives95Unit 5 Composition Checklist97Week 11Weekly Overview.99Bora Bora pictures101Dog and Table pictures103Unit 5 Composition Checklist105Week 12Weekly Overview.107Bike pictures109
Unit 2 Composition Checklist	Week 10Weekly Overview.89Unit 5 Model Chart91Drone pictures.93Banned Words List – Adjectives95Unit 5 Composition Checklist97Week 11Weekly Overview.99Bora Bora pictures101Dog and Table pictures103Unit 5 Composition Checklist105Week 12Weekly Overview.107
Unit 2 Composition Checklist	Week 10Weekly Overview.89Unit 5 Model Chart91Drone pictures.93Banned Words List – Adjectives95Unit 5 Composition Checklist97Week 11Weekly Overview.99Bora Bora pictures.101Dog and Table pictures103Unit 5 Composition Checklist105Week 12Weekly Overview.107Bike pictures109Ballerina pictures111
Unit 2 Composition Checklist	Week 10Weekly Overview.89Unit 5 Model Chart91Drone pictures.93Banned Words List – Adjectives95Unit 5 Composition Checklist97Week 11Weekly Overview.99Bora Bora pictures.101Dog and Table pictures103Unit 5 Composition Checklist105Week 12Weekly Overview.107Bike pictures109Ballerina pictures111

UNIT 6: SUMMARIZING	UNIT 8: FORMAL ESSAY MODELS
MULTIPLE REFERENCES	Week 20 Weekly Overview179
Week 13 Weekly Overview115	Unit 8 Model Chart181
Unit 6 Model Chart117	"Faster Than We Can Understand" 183
"The Coconut Crab"119	"The Problem with Plastic" 185
"Coconut Crabs in Print	"Plastics: Innovations and Dangers" 187
and on the Web"	KWO Conclusion
"A Huge Crustacean"123	KWO Introduction190
Unit 6 Composition Checklist 125	Unit 8 Composition Checklist 191
Week 14 Weekly Overview127	Week 21 Weekly Overview193
"Troglobites in Caves"129	"Oceania"
"Cave Dwellers"	KWO Conclusion199
"Efforts in Cave Dwelling" 133	KWO Introduction200
#2 Prepositional Opener	Unit 8 Composition Checklist 201
Unit 6 Composition Checklist 139	
Week 15 Weekly Overview141	UNIT 9: FORMAL CRITIQUE
"Amelia Earhart: A Sensation"143	Week 22 Weekly Overview203
"The Astounding Amelia" 145	Unit 9 Model Chart205
"Amelia Earhart: Her Impact	"Rikki-Tikki-Tavi" 207
on Aviation"	Facts about Kipling 213
"No Stone Left Unturned" 149	Critique Thesaurus215
Unit 6 Composition Checklist 151	KWO Conclusion217
Week 16 Weekly Overview153	KWO Introduction218
Bibliography	Unit 9 Composition Checklist 219
Unit 6 Composition Checklist 157	Week 23 Weekly Overview221
	"Casey at the Bat"
UNIT 7: INVENTIVE WRITING	Facts about Thayer225
Week 17 Weekly Overview	KWO Conclusion227
Unit 7 Model Chart	KWO Introduction228
Unit 7 Composition Checklist 163	Unit 9 Composition Checklist 229
Week 18 Weekly Overview	Week 24 Weekly Overview231
Sample: "Blessed by Beauty" 167	Limericks
KWO Conclusion	Clerihews
KWO Introduction	
Unit 7 Composition Checklist 171	
Week 19 Weekly Overview	
KWO Conclusion175	
KWO Introduction	
Unit 7 Composition Checklist 177	

Introduction

Welcome to *Structure and Style** *for Students*, taught by Andrew Pudewa. His humor and step-by-step clarity have yielded amazing results with thousands of formerly reluctant writers. We hope you will have an enjoyable year as you learn to write with Structure and Style!

Assembling Your Binder

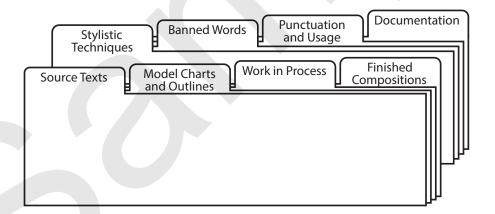
Your *Structure and Style for Students* curriculum features a paper organization system that you will use to manage your coursework and compositions in every stage of the writing process.

To prepare for your first class, take the first eight pages from this packet and place them at the front of your binder—before the Source Texts tab. Each week, you will add the weekly Overview pages to this front section; therefore, place Week 1 Overview, page 9, on top of the pages that you just moved. When you begin Week 2, place Week 2 Overview on top of Week 1 Overview.

The remaining sheets from this student packet should be placed in the back of the binder behind the Documentation tab. You will be instructed each week by either your teacher or Mr. Pudewa where to put these additional pages.

Supplies

Every Structure and Style for Students box comes with a Teacher's Manual, this student packet, videos containing twenty-four teaching episodes with Andrew Pudewa, and a Student Binder with eight tabs:



Fix It! Grammar

To provide an effective and delightful method of applying grammar rules to writing, consider using *Fix It! Grammar* in addition to this course.

Vocabulary

Vocabulary words are included in the lessons. Mr. Pudewa defines words on a weekly basis.

Beyond this, you only need a pen and several sheets of notebook paper for each week's assignment.

Scope and Sequence

Week	Subject and Structure	Style	Literature Suggestions
Unit 1	The Blue-Ringed Octopus Carnivorous Plants		The Twenty-One Balloons by William Pène du Bois
Unit 2 2	Disgusting or a Delicacy? the title rule	-ly adverb	
3	The Eagle and the Jackdaw Komodo Dragon	who/which clause	
Unit 3	The Miller, His Son, and Their Donkey		
5	Odysseus and the Cyclops	strong verb banned words: say/said, see/saw	
6	The Hart in the Ox-Stall	banned words: think/thought	The Children's Homer: The Adventures of Odysseus and the Tale of Troy by Padraic Colum
Unit 4 7	Dangerous Birds topic-clincher sentences	because clause banned words: eat/ate	
8	Mike the Headless Chicken	banned words: go/went	
9	Captain Cook		
Unit 5 10	Drone	quality adjective banned words: good, bad	Ballet Shoes by Noel Streatfeild
11	Bora Bora or Dog and Table		or Charlie and the Chocolate Factory by Roald Dahl
12	Bike or Ballerina	www.asia clause	

Week	Subject and Structure	Style	Literature Suggestions
Unit 6 13	Coconut Crabs source and fused outlines		Swiss Family Robinson by Johann David Wyss Optionally, watch the Walt Disney Movie.
14	Troglobites	#2 prepositional opener	
15	Amelia Earhart		
16	A Historical Person of Choice additional sources required		
Unit 7 17	A Subject of Your Choice	#3 -ly adverb opener	The Hobbit by J.R.R. Tolkien
18	A Place of Your Choice introduction and conclusion		
19	Writing a Letter		
Unit 8 20	Plastic		
21	Oceania additional sources required	#6 vss opener	
Unit 9 22	Rikki-Tikki-Tavi		Just So Stories by Rudyard Kipling
23	Casey at the Bat	#5 clausal opener www.asia.b clause	
24	Limericks and Clerihews Timed Essay		

Week 3: The Eagle and the Jackdaw Komodo Dragon

Structure and Style for Students Video 3 Part 1: 00:00-31:42 Part 2: 31:43-01:00:00

Goals

- to practice the Units 1 and 2 structural models
- · to write two KWOs
- to retell the contents of a source text using just your outline
- to write a summary from your KWO
- to add a dress-up: who/which clause
- to learn new vocabulary: emulate, entangled, envy, jackdaw, lofty, prowess, ram, stir, talon

Suggested Daily Breakdown


DAY 2 DAY 1	 Watch Part 1 of Video 3. Read and discuss "The Eagle and the Jackdaw." Begin writing a KWO with the class and complete it independently. Test your KWO by retelling it to a partner. Remember to speak in complete sentences. Read and discuss "Komodo Dragon." Optional: Complete Day 1 in Fix It! Grammar Week 3. Watch Part 2 of Video 3 starting at 31:43. Review your list of -ly adverbs from Week 2 and add more to fit with "The Eagle and the Jackdaw." Learn a new dress-up, the who/which clause. Practice ideas for who/which clauses that you can use in your summary.
	 Write a KWO for "Komodo Dragon." Test your KWO by retelling it to a partner. Remember to speak in complete sentences. Optional: Complete Day 2 in Fix It! Grammar Week 3.
DAY 3	 Using your KWO, not the source text, write your summary about "The Eagle and the Jackdaw." Include one -ly adverb and one who/which clause in your paragraph. Underline only who or which, not the entire clause. Create a title following the title rule. Follow the directions on the checklist and check off each item as you complete it. Give the Letter to the Editor to your editor and have him or her check your rough draft. Optional: Complete Day 3 in Fix It! Grammar Week 3.
DAYS 4 AND 5	 Write your final draft making any changes that your editor suggested. Staple the checklist, final draft, rough draft, and KWO together. Hand them in. Optional: Complete Day 4 in Fix It! Grammar Week 3.

Letter to the Editor
Writer's Name:
Dear Editor,
Congratulations on being selected to edit the rough draft of the writing assignment for the writer listed above. Every good writer has an encouraging editor. This student is enrolled in my writing course using the IEW Structure and Style writing program.
Because this is a school paper, it is easy to be confused about the role of an editor. In order not to inadvertently discourage students who are just learning how to write well, this program's editor has an important distinction.
The editor's job is to simply correct grammar and spelling mistakes. This course requires students to write quickly—hence the possibility of poor handwriting. Additionally, the course requires students to insert specific stylistic techniques which may at times render a sentence more awkward than is desirable. Upon practice, students will become more eloquent in their writing. For our purposes, it is better to undercorrect than overcorrect.
If you choose to accept this task, I encourage you to relax, enjoy reading what this student has written, and simply mark any obvious errors.
Thank you for your willingness to help young people become better writers.
Warmly,
Writing Teacher
IEW° and Structure and Style° are registered trademarks of the Institute for Excellence in Writing, L.L.C.

Source Text

The Eagle and the Jackdaw Attributed to Aesop


A large eagle flew down from his lofty perch, seized upon a small lamb, and carried him aloft with powerful wings and talons. A jackdaw observed the eagle's prowess and was stirred with envy. He wanted to emulate the strength and skill of the eagle. Therefore, he flew around with a great whir of his wings and settled upon a large ram, intending to carry him off. But his claws became entangled in the ram's fleece, and he was not able to release himself though he flapped his feathers as much as he could. The shepherd, seeing what had happened, ran up and caught him. He at once clipped the bird's wings and took him home that night as a gift for his children. They said to him, "Father, what kind of bird is it?" He replied, "I am certain he is a crow, but he would like you to think he is an eagle."



Source Text

Komodo Dragon

The largest lizard in the world is the Komodo dragon. It is named for Komodo, one of the islands it inhabits in Indonesia. Living thirty years, a Komodo dragon can grow to more than ten feet in length and weigh up to three hundred pounds. The fierce Komodo has sharp teeth and thick scales. It has a long forked tongue similar to most snakes. It feeds on almost anything—carrion, deer, wild pigs, smaller Komodos, and even water buffalo. Unlike most lizards, its bite is venomous, decreasing its victim's blood pressure and sending its prey into shock. If the Komodo bites an animal but doesn't kill it, the animal will die a few days later. The Komodo will then find and eat the dead carcass. It can consume eighty percent of its body weight in a single feeding. Then, it can vomit up its meal if it needs to get away quickly. These dangerous reptiles can run up to thirteen miles per hour. Over the past four decades, dozens of people have been attacked by a Komodo dragon, and at least five have died.



Unit 2 Composition Checklist

Week 3: The Eagle and the Jackdaw

Writing from Notes

Name:	Institute for Excellence in Writing Litten Speak Read Wite. Third
STRUCTURE	
name and date in upper left-hand corner	
□ composition double-spaced	
☐ title centered and repeats 1–3 key words from final sentence	
☐ checklist on top, final draft, rough draft, key word outline	
STYLE	
11 Dress-Ups (underline one of each)	
□ -ly adverb	
□ who/which clause	
MECHANICS	
□ capitalization	
☐ end marks and punctuation	
□ complete sentences (Does it make sense?)	
□ correct spelling	