A Zoo for the Phonetic Zoo Cards

Every time your student begins a new lesson, he should receive that lesson's Zoo card to add to his collection. The front of these cards illustrates the rule with an animal whose name uses the spelling rule. The rule or jingle is printed on the back. These cards can be used both as motivational rewards and as reminder cards.

Your student can display the cards on the wall of his room or classroom or place them in plastic baseball card holders. Alternatively, you may wish to paste or print the following pages onto card stock and create six pages serving as a "Phonetic Zoo." The Zoo cards then become "doors" to the "cages." Your student's zoo can reside in a notebook, be pasted on poster board, or be taped on a wall for easy reference.

Phonetic Zoo Pages

This download provides the pages needed to create your own Phonetic Zoo.


The zoo pages are sorted according to vowels and consonants. The rule category is listed on each page with lesson numbers printed in each box. Thus, the rules for the letter A are all in a row, all the E rules are on one page, and so forth, so that a student can quickly find a rule to review if desired. This is essentially how Anna Ingham organized her "Sound City."

Once your student has his Zoo card and has located the lesson number, he can copy the three reminder words for his level from the large lesson card onto the three lines on the Zoo page. For example, in lesson 1, level A, a student would copy *brain*, *always*, and *pain*; a level B



student would copy wailing, decay, and sailor; and a level C student would copy ailment, portrayal, and tailored.

If you are the crafty type, use these pages to create a Phonetic Zoo spelling display board or folder. These are only suggestions; you can personalize it as you please.






Phonetic Zoo POSTER Directions

Apply the print outs provided at the end of this document as illustrated in the picture below.

If you decide to make the display board below, you will need to cut some of the "cage" pages. The page with the *Homonyms* and *Jail* gets cut in half, and all the personal spelling cages are separate as well.


The "Homonym of the Week" section includes a plastic sheet protector or baggie cut and pasted so that you can use an index card cut in half for each of the homonyms, which can be slipped in and out of the pouch with ease.



Phonetic Zoo FOLDER Directions

Materials:

- The printouts at the end of this document
- 2 manila file folders
- 2 card stock pages
- Misc. colored paper
- Clear Packing tape
- Spelling zoo cards (to make cages)



Assembly:

- 1. Fold both sides of a manila folder to meet in the middle (male- female part). Do the same to second folder.
- 2. Glue folders "male" parts together (by days of week in picture above). The lap-book base is now complete, now to decorate.
- 3. Close the folders flat and paste title. You can also raise the title to higher on the page and paste the directions here too.
- 4. On the first inside fold paste the following (on colored paper)
 Pre-fixes, suffixes, days of week, months of year, listen for all the sounds and I added homonym of the week to mine. Done with first page. You can change any of the order of things. You can even print lists of other things to include in this section.







5. On the bottom of the second large fold glue down "A cages". Tape the colored card stock unto the top and bottom of what is now the "A cage" page and attach with clear packing tape. With paper laid down like in the picture below, glue down "O-cages" on top and "Consonant cages" at the bottom.



6. Close bottom flat up and glue down Homonym Corrals (black/brown in picture below)



7. Close top flap down and glue down "E cares"



8. Glue down "Personal spelling list" (cut in to thirds) on the male and female sides as shown above. Your lap-book is now complete.

Lesson 2	Lesson 9	Lesson 21
Lesson 22		Lesson 24
	" Г " О	
	"E" Cages	
Lesson 26	Lesson 29	Lesson 38
ı		I

Lesson 4	Lesson 7	Lesson 12
Lesson 13	F 1 7	Lesson 28
	下个刀	
	← "O" Cages →	
	k 7	
	"I" Place	
	↓	
Lesson 32	Lesson 8	Lesson 34

Lesson 6	Lesson 18	Lesson 44
	下 	
	Homonym Corrals	
	Tiomonym Conais	
American and	Beautiful	
Canadian Pool	Plurals	The Zoo Jail
↓	↓	↓
Lesson 27	Lesson 37	Lesson 46

Lesson 17	Lesson 19	Lesson 33
Lesson 36	Consonant Cages	Lesson 39
Lesson 41	Lesson 42	Lesson 43

Personal Spelling Victory	Personal Spelling Victory	Personal Spelling Victory
Personal Spelling Victory	Personal Spelling Victory	Personal Spelling Victory
Personal Spelling Victory	Personal Spelling Victory	Personal Spelling Victory

My Phonetic Zoo

Listen for all the sounds.
How many syllables?
Write the root first.
Think about the rules.

- •Review the rule.
- •Receive your Zoo card.
- •Set up your test paper.
- Use a CD player with headphones.
- •Take the test.
- •Re-write the corrections.
- •Compare spellings.
- •Take the same test daily until 100% twice in a row.

Name: Sally Smith			
LESSON # 1 ATTEMPT # 2			
1. BRAIN	BRAIN		
2. PLAYED	PLAYED		
3. CHAIND	CHAINED		
4. RAILWAY	RAILWAY		
5. PAIL	PAIL		
6. SAILED	SAILED		
7. TRAIN	TRAIN		
8. PAINFUL	PAINFUL		
9. TRAY	TRAY		
10. PAINT	PAINT		
11. R AISEN	RAISIN		
12. TRAILING	TRAILING		
13. GRAIN	GRAIN		
14. ALWAYS	ALWAYS		
15. CONTAIN	CONTAIN		

CORRECT: 13

Postal State Abbreviations			
AL	Alabama	MT	Montana
AK	Alaska	NE	Nebraska
ΑZ	Arizona	NV	Nevada
AR	Arkansas	NH	New Hampshire
CA	California	NJ	New Jersey
CO	Colorado	NM	New Mexico
CT	Connecticut	NY	New York
DE	Delaware	NC	North Carolina
FL	Florida	ND	North Dakota
GA	Georgia	OH	Ohio
HI	Hawaii	OK	Oklahoma
ID	Idaho	OR	Oregon
IL	Illinois	PA	Pennsylvania
IN	Indiana	RI	Rhode Island
IA	lowa	SC	South Carolina
KS	Kansas	SD	South Dakota
KY	Kentucky	TN	Tennessee
LA	Louisiana	TX	Texas
ME	Maine	UT	Utah
MD	Maryland	VT	Vermont
MA	Massachusetts	VA	Virginia
MI	Michigan	WA	Washington
MN	Minnesota	WV	West Virginia
MS	Mississippi	WI	Wisconsin
МО	Missouri	WY	Wyoming

Days of the Week

Sunday

Monday

Tuesday

Wednesday

Thursday

Friday

Saturday

The Months of the Year

January July

February August

March September

April October

May November

June December

Suffix**es Pre**fixes -ed -ish autoin--ing -ful antim--ful -able antiun--ment be- micro--S -tion misbi--es -ly -ation com--al -sion con--ly -cian -eth -al -ant -er

Homonym of the Week